
CZH-LABS.com **Electronics-Salon.com**

Dual Flat Ribbon Cable 0.1" Connectors Breakout Board Module

MD-D1147 to D1157 Series, IDC10 to 64 Pins



lisheng@chunzehui.com

www.electronics-salon.com www.czh-labs.com

Features:

- Dual pitch 2.54mm/0.1" IDC male header connectors. IDC1, IDC2 and screw terminal 1:1:1 connects for per line. Dual IDC connectors to convenient for multiple devices connections and controls.
- Miniaturized high quality screw terminal block, position pitch 3.81mm / 0.15", clear terminal block position marking label, match the position corresponding to the IDC connector.
- Solder connection holes 2 per line, supports addition of 2.54mm / 0.1" pin headers.
- FR-4 fiber glass PCB, dual copper layers.
- Support PCB screw or DIN rail mount version selections. high quality fireproof nylon material DIN rail mount carrier (not China low quality carrier), can support width
 35mm / 32mm / 15mm rail, and the carrier can be taken apart for PCB screw mount use.

Terminal Block:

Pitch 3.81mm/0.15" screw terminal block.

Wire range 26 to 16AWG / 2.5mm square.

Strip length 5mm / 0.2"

Screws - M2, steel, Cr3+ Zn plated.

Pin header and Cage - Brass.

Specification:

Rated voltage: 60V.

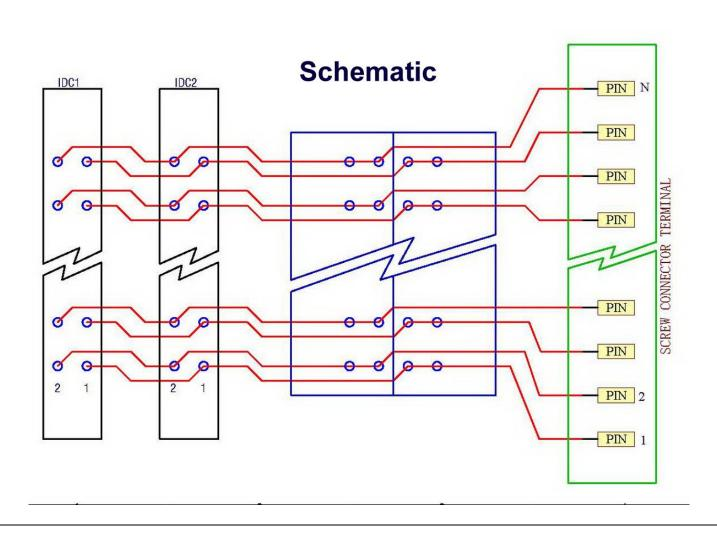
Rated current: 500mA / per pin.

Operating temperature: -20°C to 70°C

Version List:

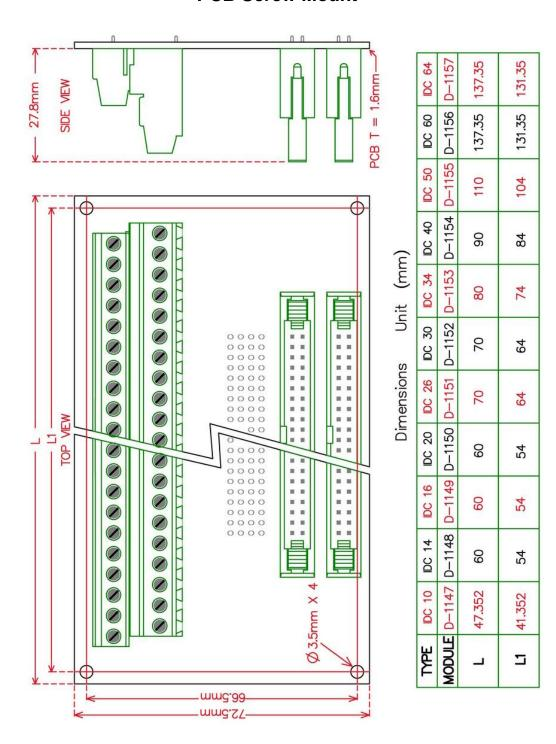
IDC pins	Series	Part Number	Mount Type
IDC-10	D-1147	MD-D1147-1	PCB screw mount
		MD-D1147T-1	DIN rail mount.
IDC-14	D-1148	MD-D1148-1	PCB screw mount
		MD-D1148T-1	DIN rail mount.

IDC-16	D-1149	MD-D1149-1	PCB screw mount	
		MD-D1149T-1	DIN rail mount.	
IDC-20	D-1150	MD-D1150-1	PCB screw mount	
		MD-D1150T-1	DIN rail mount.	
IDC-26	D-1151	MD-D1151-1	PCB screw mount	
		MD-D1151T-1	DIN rail mount.	
IDC-30	D-1152	MD-D1152-1	PCB screw mount	
		MD-D1152T-1	DIN rail mount.	
IDC-34	D-1153	MD-D1153-1	PCB screw mount	
		MD-D1153T-1	DIN rail mount.	
IDC 40	D-1154	MD-D1154-1	PCB screw mount	
IDC-40		MD-D1154T-1	DIN rail mount.	
IDC 50	D-1155	MD-D1155-1	PCB screw mount	
IDC-50		MD-D1155T-1	DIN rail mount.	
IDC 60	D-1156	MD-D1156-1	PCB screw mount	
IDC-60		MD-D1156T-1	DIN rail mount.	
IDC-64	D-1157	MD-D1157-1	PCB screw mount	
		MD-D1157T-1	DIN rail mount.	



Mount Dimensions:

PCB Screw Mount



DIN Rail Mount Z DINKTE D-1157 139.35 64 8 SIDE VIEW D-1156 9 139.35 DC D-1155 20 8 D-1154 4 92 2 (mm) D-1153 34 82 20 Unit D-1152 30 72 2 Dimensions D-1151 26 72 200 TOP VIEW D-1150 20 62 2 D-1149 16 62 20 D-1148 4 62 00 D-1147 DC 10 49.352 MODULE TPE _ mm78